



(Cygnus cygnus)

The whooper swan is a large type of waterfowl, whose adults reach lengths of up to 140cm, with wings as long as 60cm each. While their bodies are predominantly white, some feature yellowish markings on the head and neck. There are no color differences distinguishing males and females, but cygnets younger than one year old are gray with brownish streaks, the area around the top of the beak a pinkish white. Also, adults can weigh more than 10kg, which is quite heavy for a flying animal. Take-off requires the assistance of a run-up. Whooper swans feed mostly on the stems and roots of aquatic plants, and their main breeding ground is northen Eurasia, Iceland, etc.

This papercraft is about one half the size of a real whooper swan.

## Assembly Instructions

- 1) Carefully cut out the parts.
- 2) Make mountain folds and valley folds along the dotted lines, as indicated by the directions.
- 3) Assemble the parts in the order shown by the numbers on the glue tabs. (Read the assembly instruction for more information.)
  4) Attack the parts in order.
- Attach the parts in order. (Read the assembly instruction for more information.)
- 5) Your Paper craft model is finished.

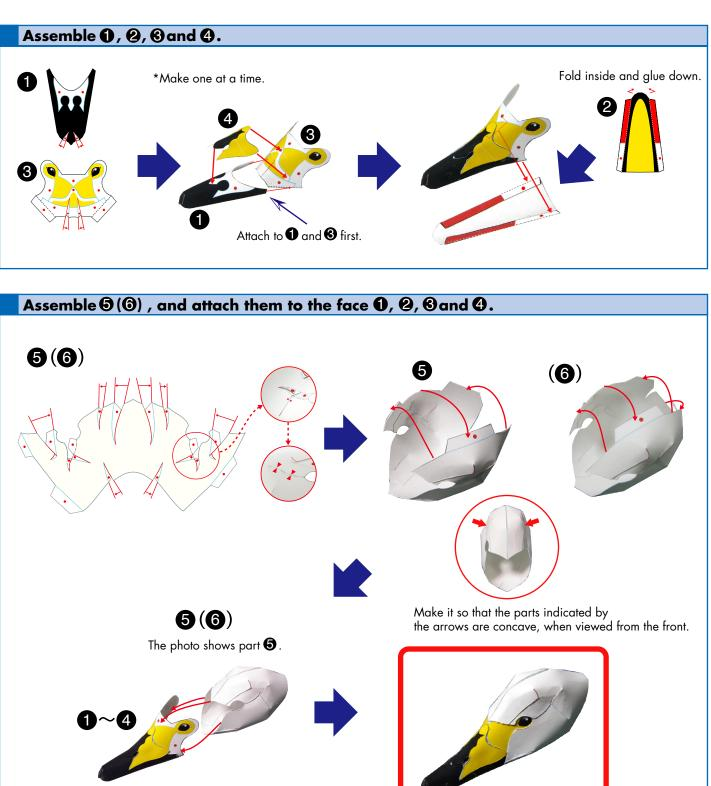
## Tools

Scissors, glue (We recommend craft glue.)

## Caution

Glue, scissors and other tools may be dangerous to young children so be sure to keep them out of the reach of young children.

Notation Key		
		Scissors line
		Cut in line
M		Glue up to this line
		Mountain fold
		Valley fold
	•	Glue spot

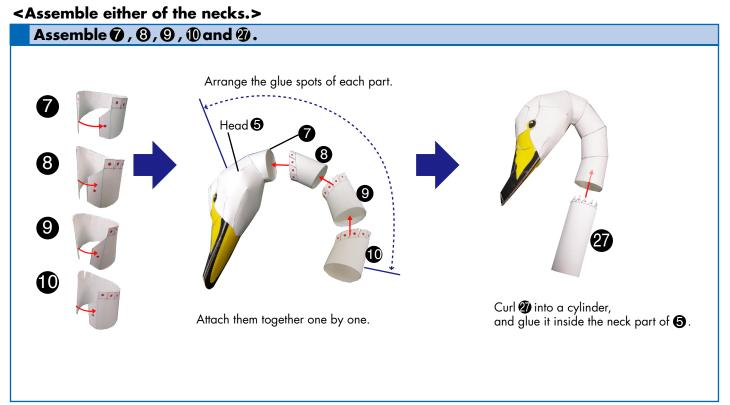


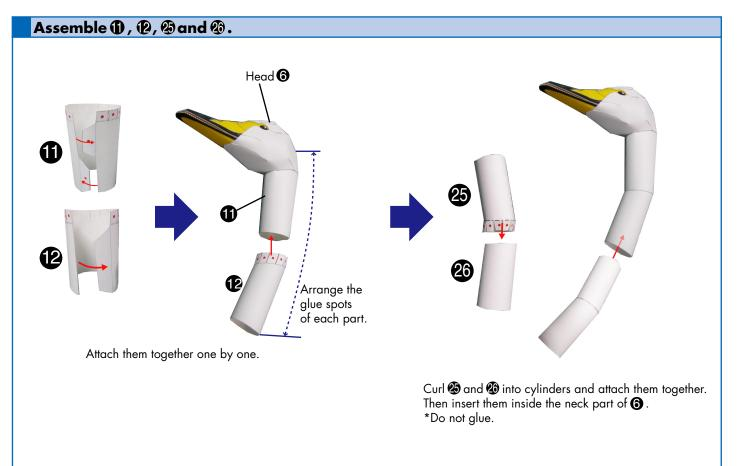
- 2 -

**Completed head** 

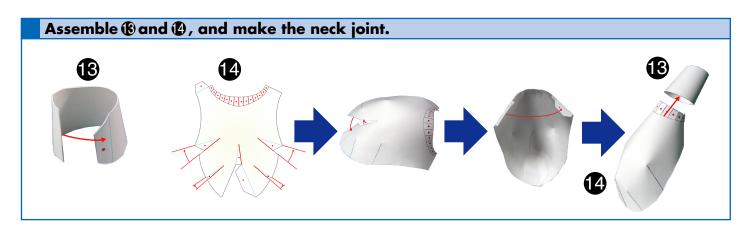
Assemble the neck

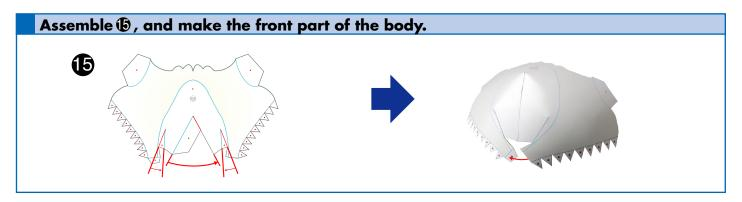
Canon ® is a registered trademark of Canon Inc. © Canon Inc. © Ikuo Anazawa

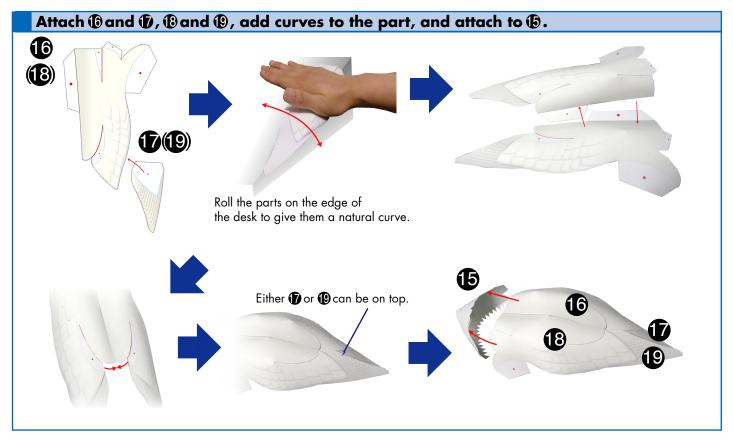


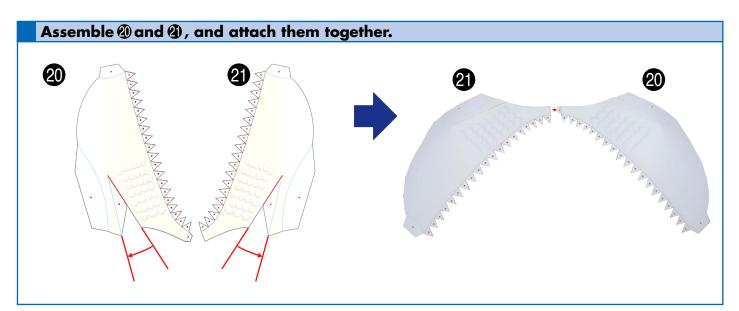


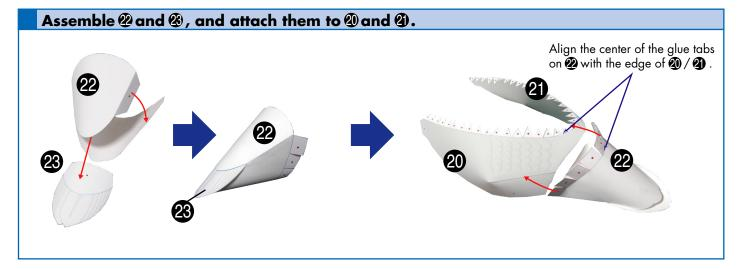
Assemble the body

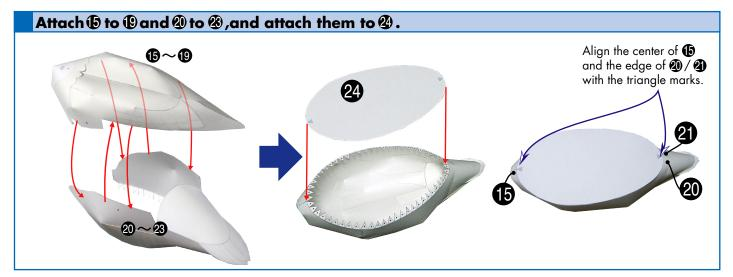


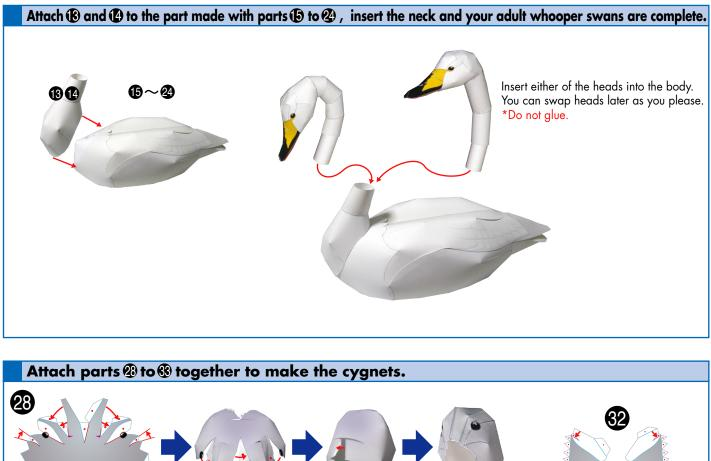


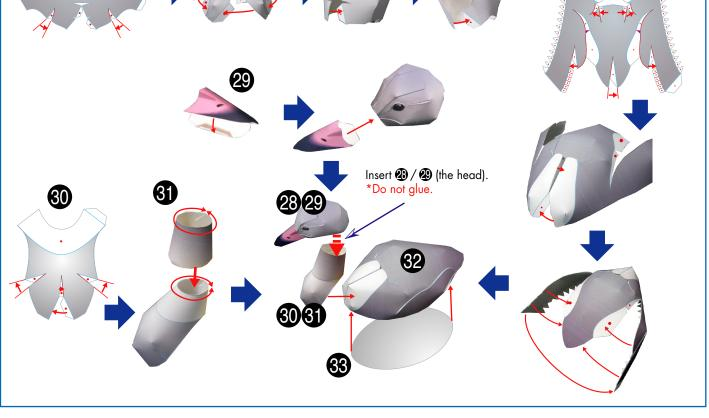






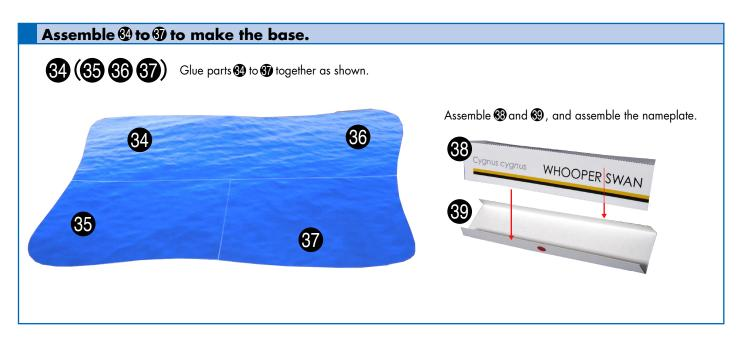






Assemble the base and complete

Canon ® is a registered trademark of Canon Inc. © Canon Inc. © Ikuo Anazawa



## Your whooper swan family is now complete!

Arrange the adults and cygnets on the base to your liking.



You can arrange the two adult swans as a couple, facing each other so that their necks form a heart shape.



Both swans' heads can be turned and posed as you like. Why not make two adults and two cygnets to make a whooper swan family?