



Four-toed hedgehog

The hedgehog is a mammal, and is closely related to the mole. There are 15 species of hedgehog which inhabit Europe, Asia and Africa. Hedgehogs have needle-like spines covering their bodies which are actually thick, stiffened hairs, and they use these to protect themselves from predators. Hedgehogs usually roll up into a ball and sleep during the day, then wake up after nightfall and begin hunting for insects and other things to eat. This paper craft model is based on the four-toed hedgehog (or African pygmy hedgehog), a hedgehog popularly kept as a pet.









*Assembly instructions on pages 1 and 2, and pattern on page 3.

Assembly Instructions

- 1) Carefully cut out the parts.
- 2) Fold along the dotted lines, making mountain or valley folds as indicated.
- 3) Follow the order indicated in the instructional diagrams, and attach the parts to assemble. (Read the Explanation of Symbols for more information.)
- 4) Your paper craft model is finished!

Tools

Scissors, glue (We recommend craft glue.)

Caution

Keep scissors and glue away from small children. Be careful not to cut your fingers when using scissors. Fold the folding lines before gluing.

Cut line Mountain fold Valley fold △ Numbered glue tabs Glue the parts together in the order indicated by the numbers. △ Glue tabs with symbols and part names

These tabs are to be glued onto the matching parts,

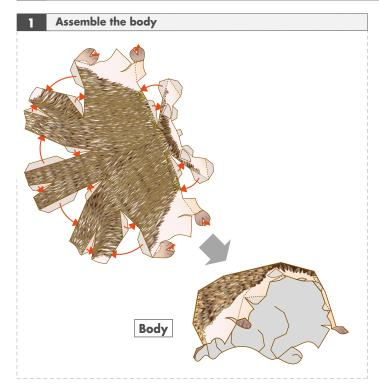
which name is indicated on the tab.

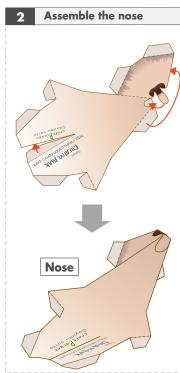
Explanation of Symbols

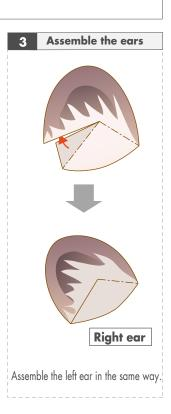


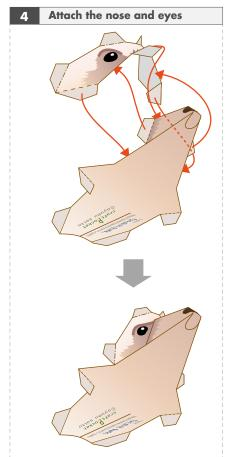


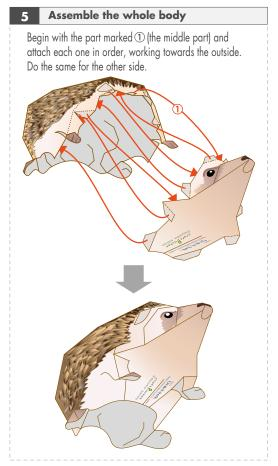
Assembling the Four-toed hedgehog

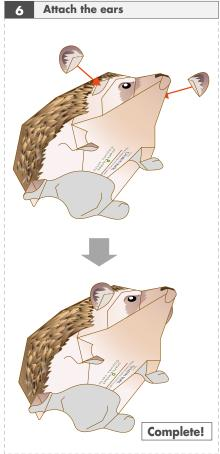












>>PAGE02

http://www.canon.com/c-park/



